

The Sneeze Guard Company

Project Name:	
Location:	
Item #:	Qty:
Date:	

Model: C128 Class: Sneeze Guard - Self Service - (45° slope)

Model C128 is part of the Crystalline Series featuring the elegant all glass look. The C128 Self Service Sneeze Guard is characterized by the clean 45° slope on the front shield and includes a top shelf. These sneeze guards allow a bay size of 60" and up to a maximum of 84" with a support rib. The C128 has five styles of support which meet most any self-serve needs and are available in 1/4", 3/8", or 1/2" safety tempered glass. Multiple bay units using our sculptured center supports provide large self service areas without ugly posts getting in the way. Our multi-bay sneeze guard systems provide a continuous smooth front shield and top shelf. Custom sizes available. Always review your sneeze guard plans with your health department.

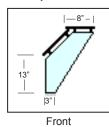


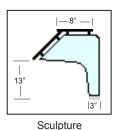
- Crystal Clear 1/2" Safety Tempered Glass Supports
- Two Top Shelf Depths (8" and 12")
- Large Bay Size (Up to 84" between supports)
- Five Standard Support Styles
- Chrome Finish Hardware

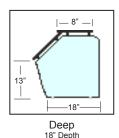


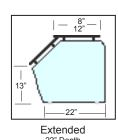


Support Options:









Options & Accessories

Glass Options

- ☐ 1/4", 3/8", or 1/2" Glass
- Crystal Clear Glass
- Radius Corners
- Frosted Logo
- Frosted Glass

Support Rib (Bay > 60")

Mounting Options

- ☐ Tab Feet
- U-Channel
 - Flanged Boot

Accessories

- ☐ LED Edge Lights
- LED Lights
- Logo Lights
- Food Warmer Mount
 - Food Warmer Power Drop





The "Deep" or "Extended" supports are required as end supports on NSF certified sneeze guards. The "Front", "Open", and "Sculpture" supports can be used for internal supports in multi-bay configurations